





SW20

Skid Steer Loader

Reach Higher, Lift More

The Wacker Neuson SW20 provides exceptional value by pairing an efficient 56 hp T4F engine with optimized vertical path lift arm design. Operators have the performance they need, with up to 124 in of lift height, excellent reach at full and smooth controls, the SW20 is the ideal machine for loading anything from a tri-axle dump truck to a feed mixer.

Highlights

- Controls for Every Operator
- Maintenance and Filter Free After-treatment
- Expansive Maintenance Access

Technical Data

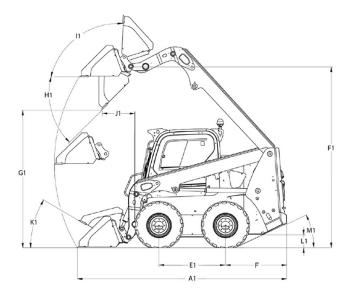
н	vd	ra	ul	ic
	yч	ıa	u	·

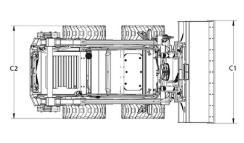
flow rate	20.1 gal/mi				
flow rate max.	10.0 gal/mi				
Auxiliary relief pressure	3,494.5 psi				
Mechanical - Output Details					
Break Out Force Bucket	5,300.1 lbf				
Break Out Force Lift Arm	5,000.0 lbf				
Tractive Effort max.	7,636.8 lbf				
Bucket Roll Back	1.6 s				
Bucket Roll Out	2.1 s				
Lift Arm Raise	3.7 s				
Lift arm lower	2.5 s				
travel speed stage 1	8.4 m/H				
travel speed stage 2	13.9 m/H				
Mechanical Details					
Length without Bucket	106.6 "				
Length with Bucket	134.8 "				
Overall width without bucket	65.9 "				
Height to top of ROPS	81.5 "				
Height to ROPS (large tires)	83.0 "				
Bucket Hinge Pin Height	124.0 "				
BHingePin Hght.(Large Tires)	125.5 "				
Bucket roll back at ground	30.0 °				

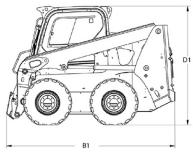
Bucket roll back at height max	30.0 °
Angle of departure	24.0 °
Bucket height at height max.	96.5 "
Bucket-height max. (la.tires)	97.2 "
Buck. dump angle at height max	42.0 °
Operating weight	6,435.3 lb
Ground Clearance (Large Tire)	9.1 "
Ground clearance	7.6 "
Dump reach at max. height	37.9 "
Wheelbase	43.5 "
Engine	
Cooling	Water-cooling
Cylinder	3.0
Cylinder capacity	113.6 lnch3
Operating power	56.3 hp
Operating Engine speed	2,750.0 1/min
Engine Manufacturer	Kohler
Operating Fluids	
Fuel Tank capacity	32.8 gal US
Chassis	
Tires	10 x 16,5
Tip Load	3,999.2 lb
Rated Operating Capacity at 50% Tip Load	1,999.6 lb

The illustrations, equipment and data shown may deviate from the current delivery program of your country. Optional equipment subject to additional charge may be shown. Subject to changes.

Dimensions







A1	Overall length with bucket	134.9 in
B1	Overall length without bucket	106.6 in
C2	Overall width without bucket	65.9 in
D1	Overall height	81.5 in
E1	Wheelbase	43.5 in
F1	Hinge pin height	124 in
G1	Dump height max.	96.5 in
H1	Dump angle	42 °
I1	Bucket rollback at max. stroke height	30 °
J1	Dump reach	37.9 in
K1	Bucket rollback at ground level	30 °
L1	Ground clearance	7.6 in
M1	Angle of departure	24 °